Part 4.0: System Functions - Multi-Site/ACL Profile

Calem Enterprise Training

Summer 2024

Austin, Texas

CONFIDENTIAL



Goals

- I know how to set up EAM Sites
- I know how to set up Vendor | Manufacturer Sites
- I know how to set up Customer Sites
- I know how to set up ACL Profiles
- I know how to assign site access to ACL Profiles
- I know how to set up Read-Only Profiles
- I know how to set up monitor roles
- I know how to set up email notification filtering

Multi-Site Access Control Screen & Data Customization Workflow ScheduledTasks

Asset and Maintenance Contract and SLA Schedules Location Work Order Service Request Change Management **Inventory and** Requisition and Doc, Project, Warehouse **Purchase Order** Integration, etc. Multi-Sites Screen and Data Workflow **Scheduled Tasks Access Control** Customization Web Client Mobile Client Offline Client

Product – Multi-Organization

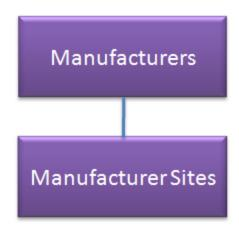


Multi-Sites CalemEAM









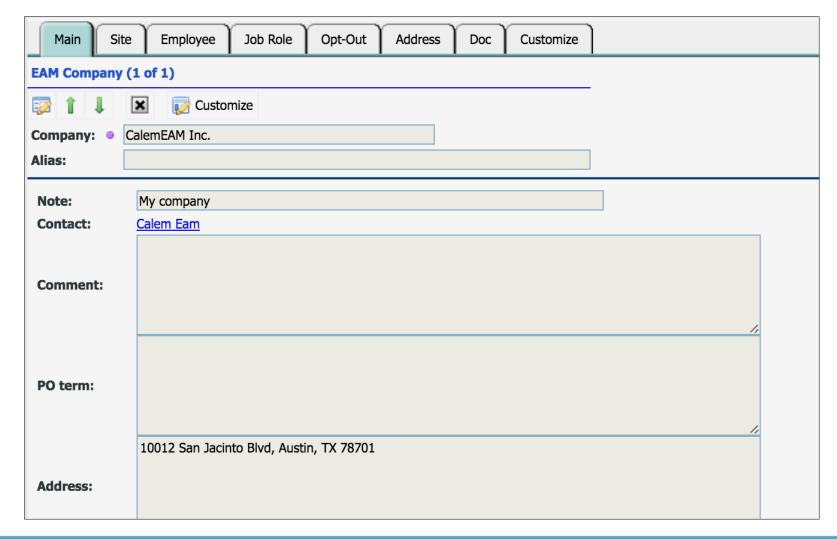
Multi-Sites

	Asset Sites	Service Sites	Inventory Sites	P0 Sites
Your Sites	X	X	X	X
Customer Sites	X		X	
Vendor Sites		X		
Manufacturer Sites				

- Your Sites: internal sites of your company
- Customer Sites you maintain the assets for your customers
- Vendor Sites your parts and service providers
- Manufacturer Sites the manufacturers for your assets and inventory

Multi-Sites – Your Company

Your Company and Configuration



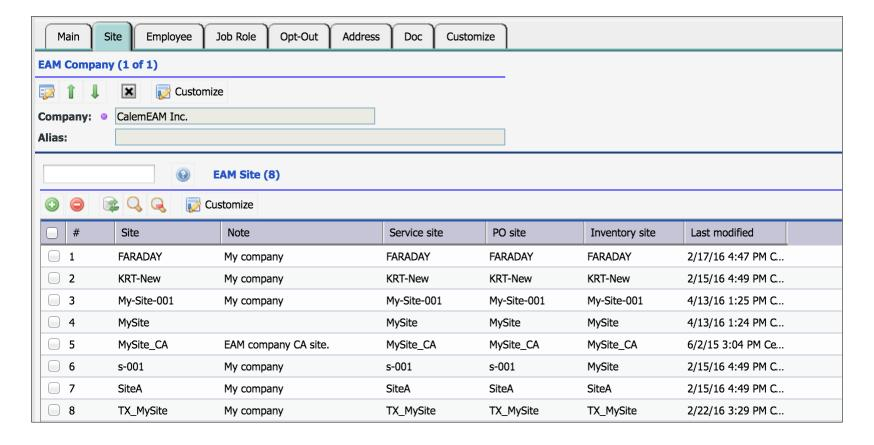
Multi-Sites – Company Defaults

- Boilerplate Steps for CM/PM Work Orders
- Default SLA Contract
- Default TimeZone, Locale
- Tech Photo in Assignment Notification

WO Default Steps			
CM Plan?:	CM Plan:		
PM Plan?: ✓	PM Plan: BOILER-001		
SLA contract?:	SLA contract:		
Time Zone:	Locale:		
No tech photo:			

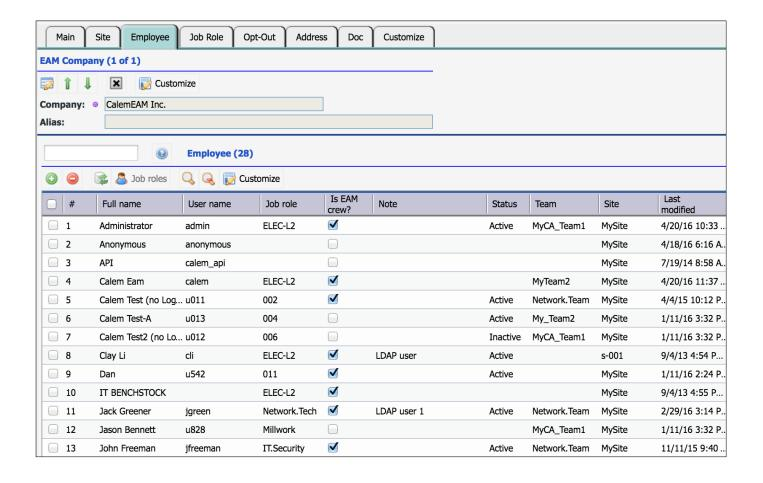
EAM Company – Sites

- A site is a regional office, a facility, or a clinic
- Manage as many sites as needed



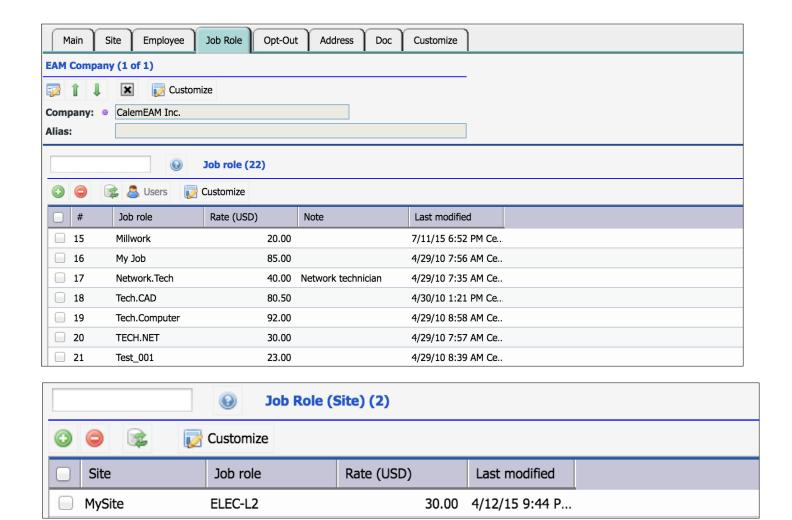
EAM Company – Employees

- Users of your organization
- Reserved: "admin"/system use; "calem_api"/API use



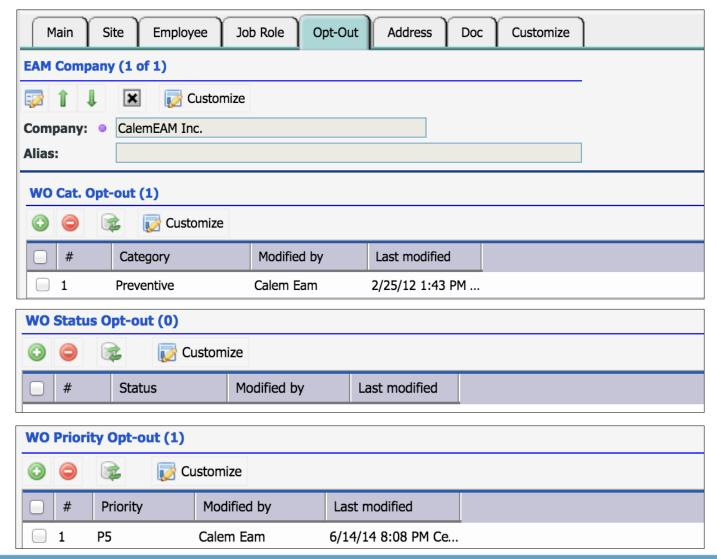
EAM Company – Job Roles

• Job Role (Craft code)

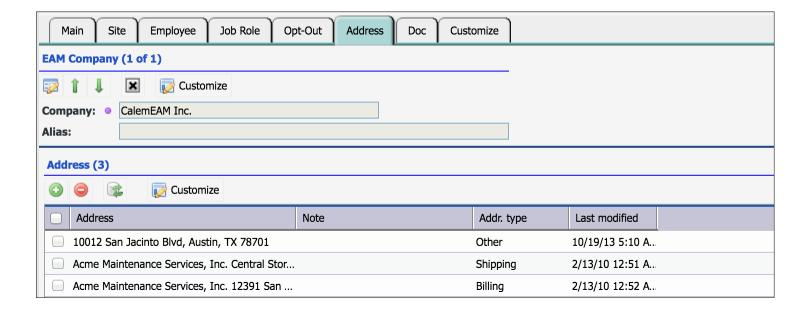


EAM Company – Opt-Out by Company

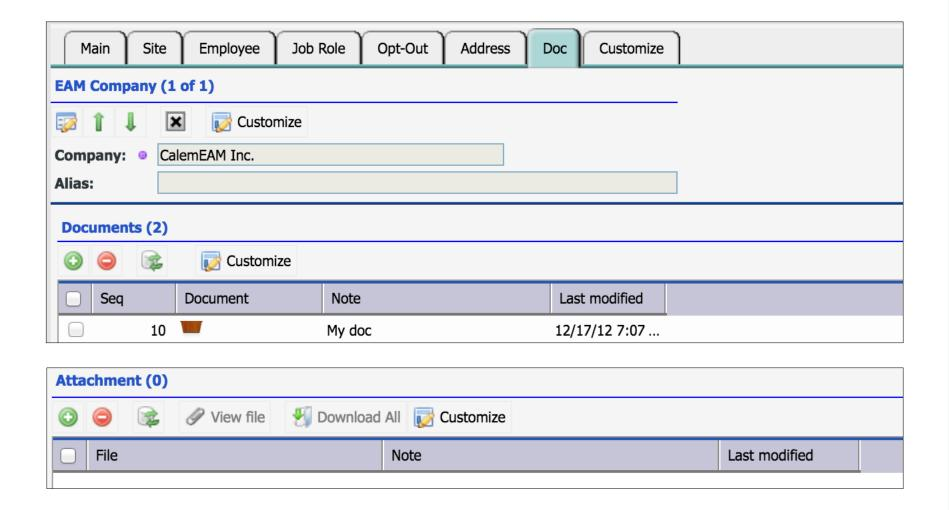
WO Email Opt-Out by Category, Status, Priority



EAM Company – Addresses

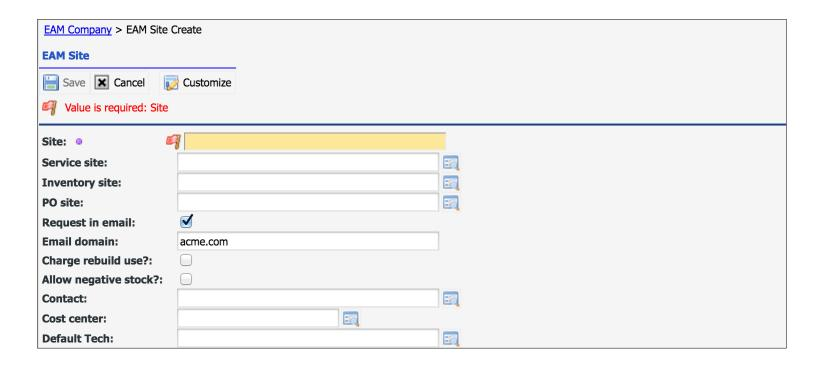


EAM Company – Docs



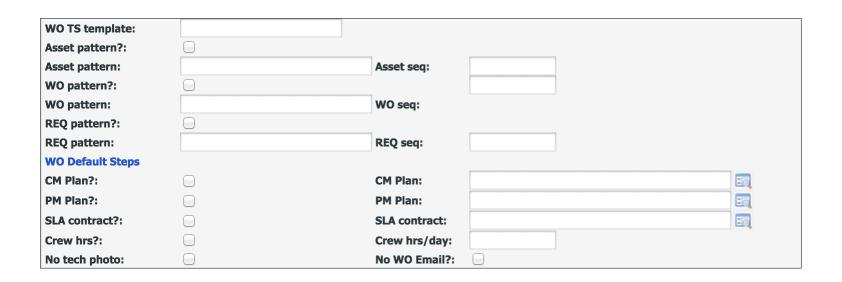
EAM Site - Creation

- Set Site name
- Set Service request in email from the domain defined
- Default Tech for the site if any



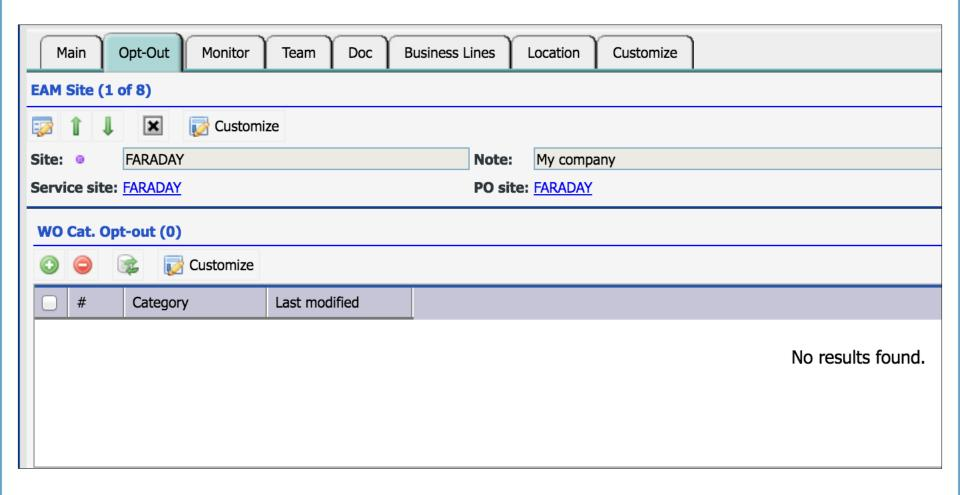
EAM Site - Defaults

- WO Terminal Status template for workflow notification
- Asset Pattern: Site based asset numbering
- WO Pattern: Site based WO numbering
- REQ Pattern: Site based REQ numbering
- Boilerplate Safety/Steps for Corrective (CM) and Preventive Work Orders
- SLA Contract
- Tech Photo
- No WO Email



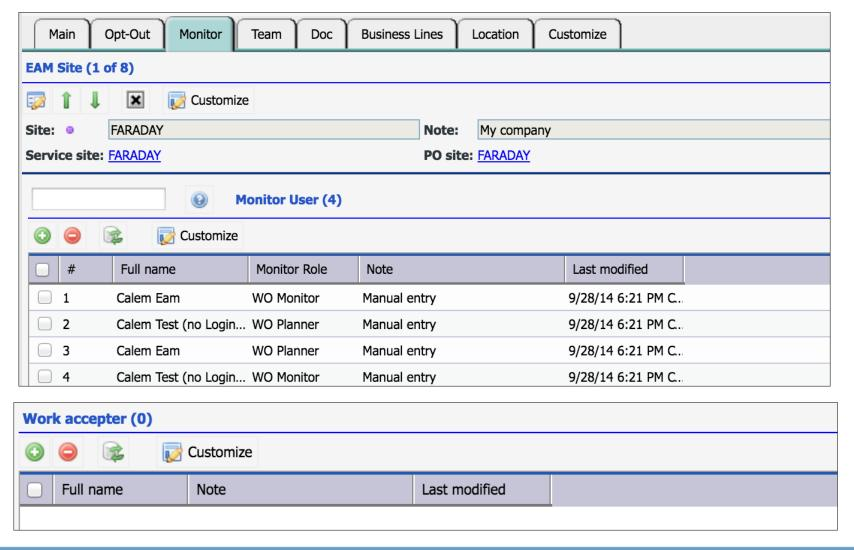
EAM Site – WO Email Opt-Out

- WO Email Opt-Out at Site Level
- Opt-Out by Category, Status and Priority



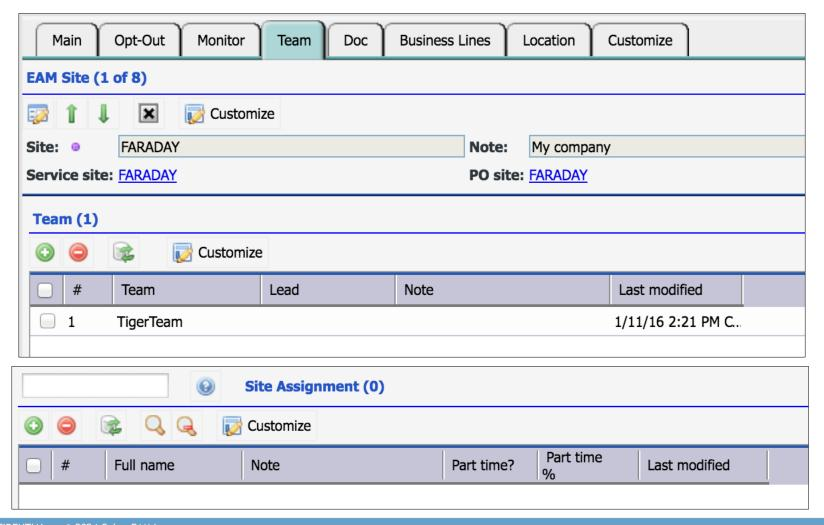
EAM Site - Planner/Monitor/Accepter

Work Order Planner, Monitor and Accepter for the Site



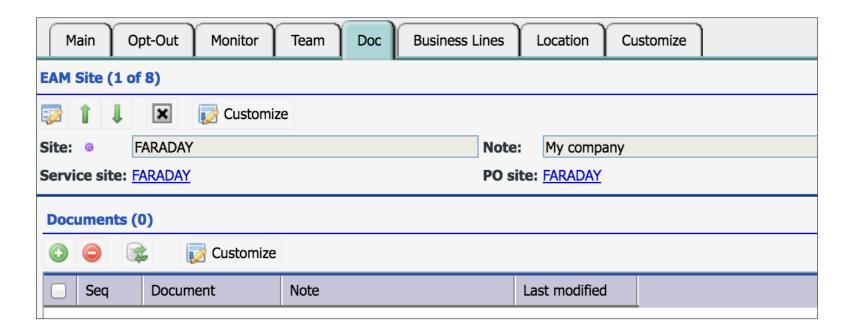
EAM Site - Team/User

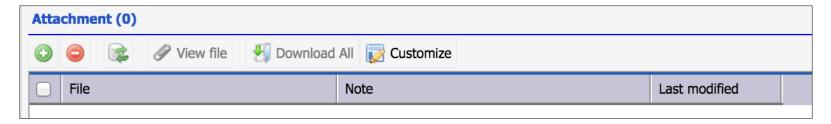
- Teams for the Site
- Users assigned to the Site



EAM Site - Doc/Attachment

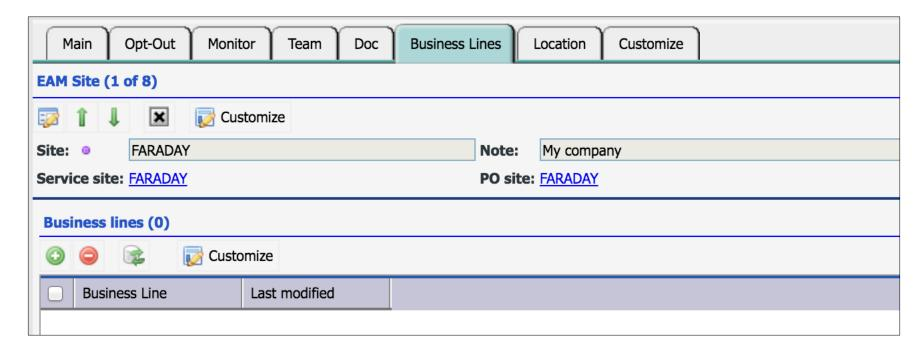
Doc and Attachment for the Site





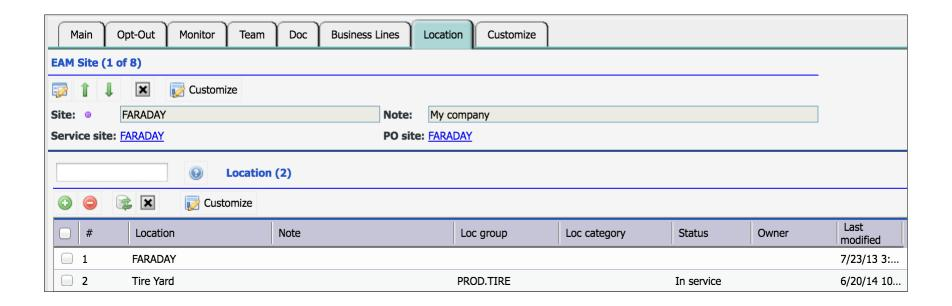
EAM Site - Business Lines

- Business Lines for the Site
- Skill-Match Assignment



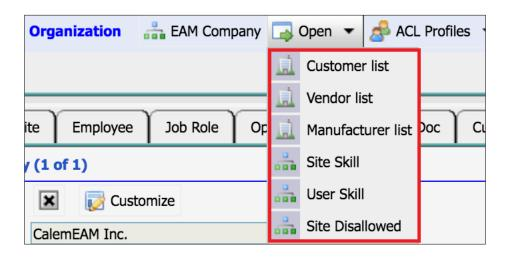
EAM Site - Locations

Locations in the Site



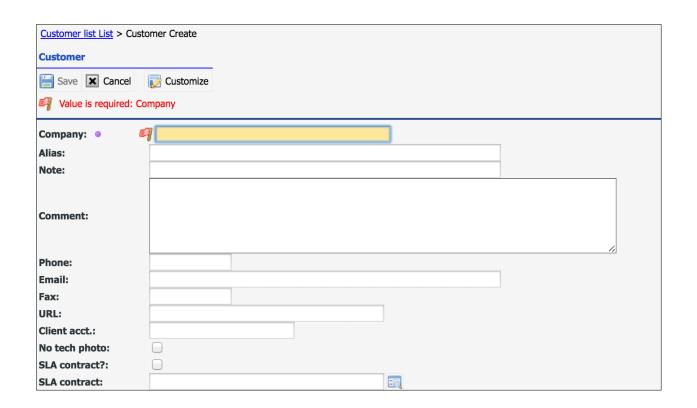
Customer and Vendor

- Customers
- Vendors
- Manufacturers
- Skill Management
- Site Disallowed



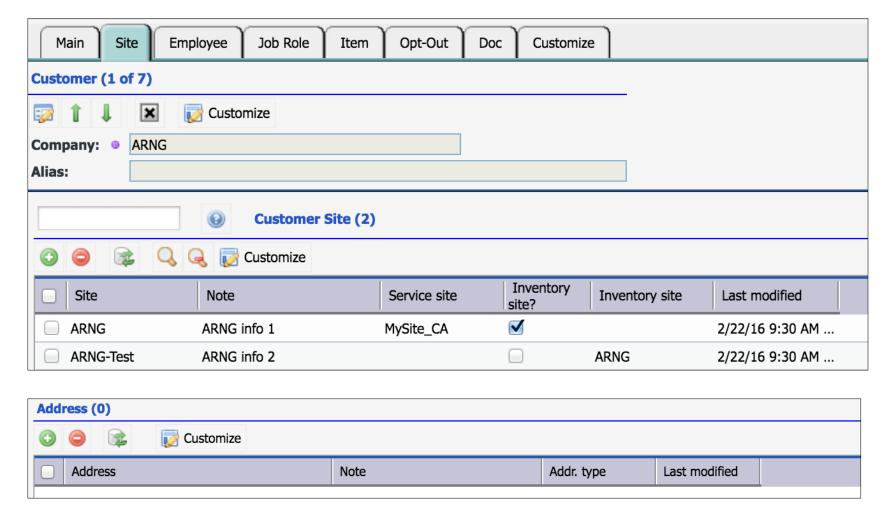
Customer - Creation

- Set Customer "Company"
- Set Phone, Email, Default SLA
- "Client acct" for Financial Readiness



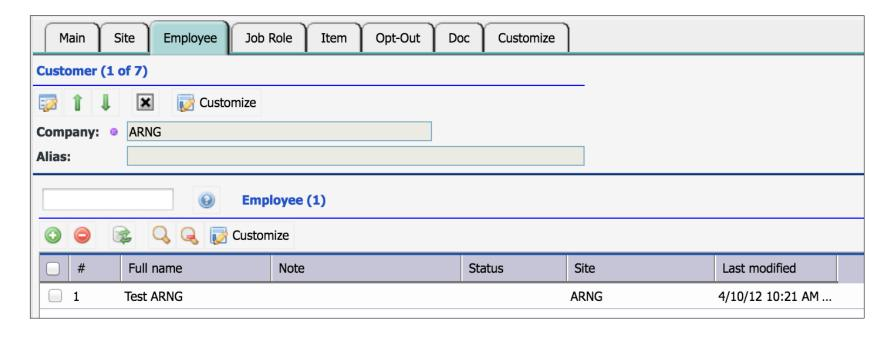
Customer - Sites

- Customer Sites
- Addresses



Customer – Employees

- Customer Employees
- May Log Into Calem



Customer – WO Email Opt-Out

Opt-Out of WO Emails by Category, Status and Priority

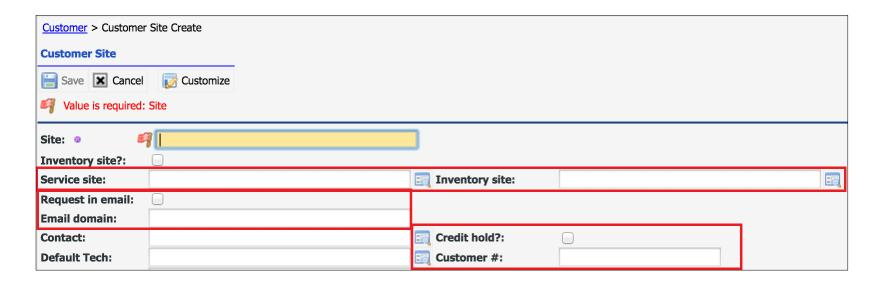


CalemEAM



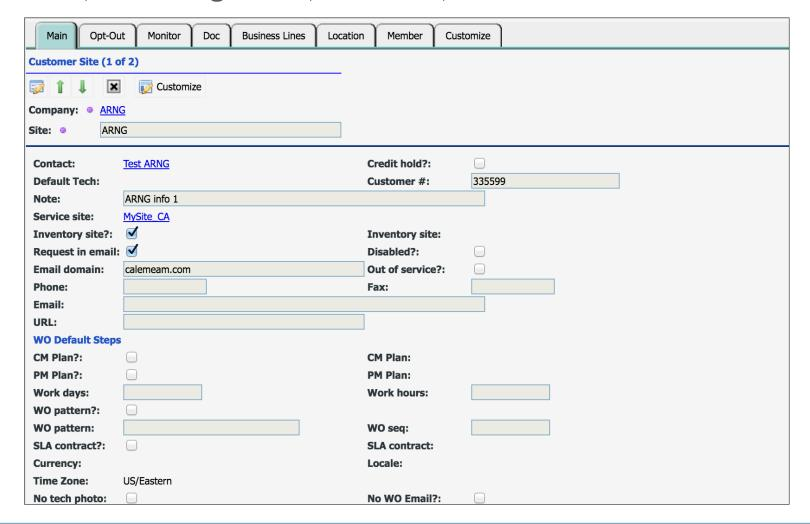
Customer Site - Creation

- Set "Site" name
- Set Service Site and Inventory Site
- Set Service Request Email Flag and Domain
- Set Credit Hold and Customer # for Financial Control



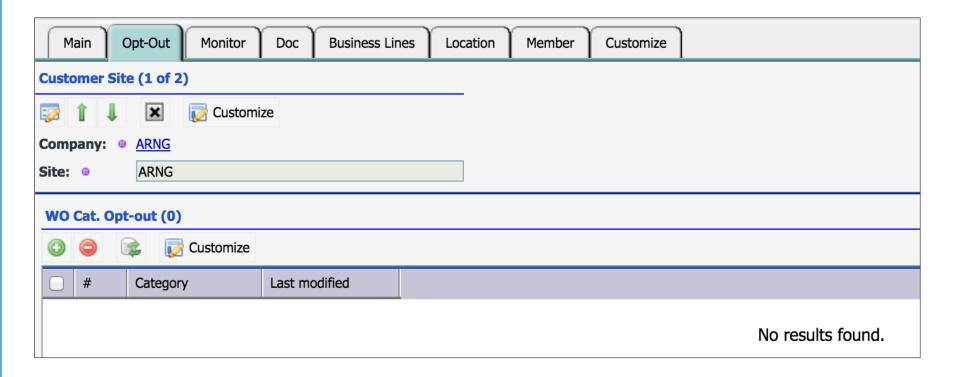
Customer Site - Defaults

- Site Level Defaults for Boilerplate CM/PM Steps
- SLA, Numbering for WO, Time Zone, Locale



Customer Site – WO Email Opt-Out

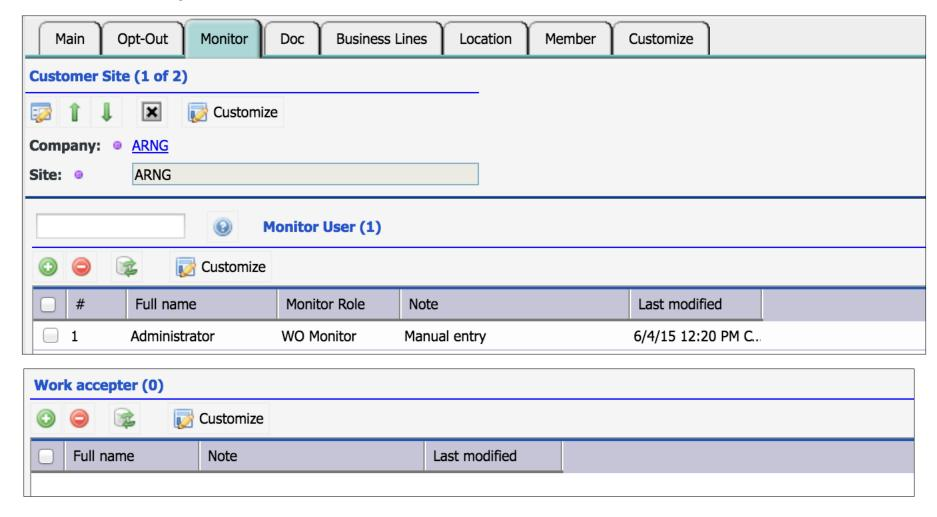
Site level opt-out by Category, Status and Priority



Customer Site - Monitor/Planner/Accepter

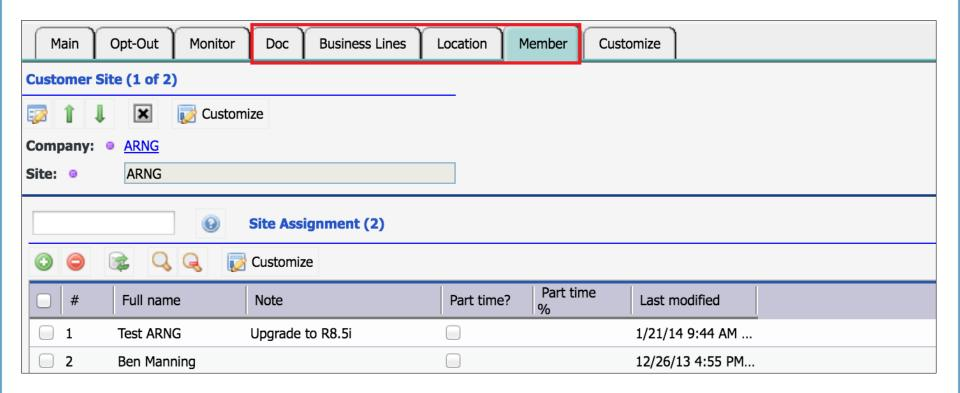
CalemEAM

- WO Monitor/Planner
- WO Accepter



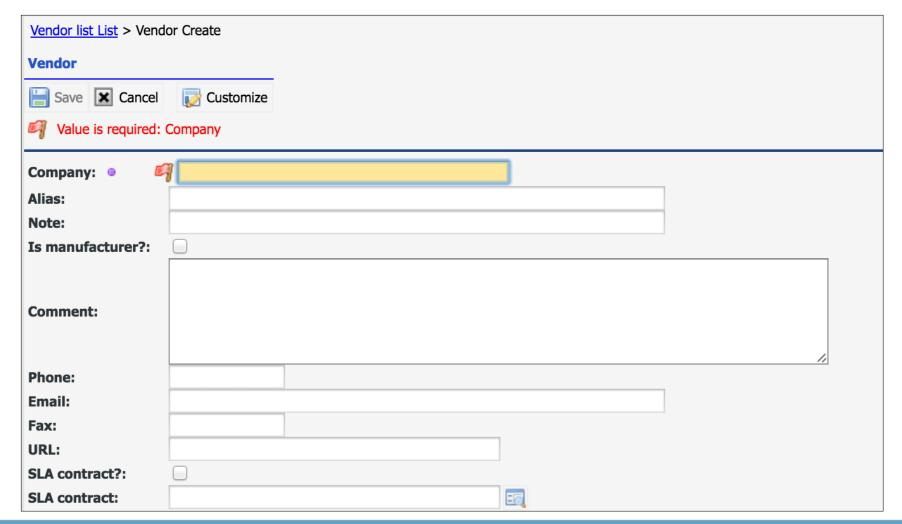
Customer Site - Other Data

- Doc & Attachment
- Business Lines
- Locations
- Users assigned to the Site



Vendor Company - Creation

- Set Vendor Name
- Vendor Site is created with the Vendor's Name



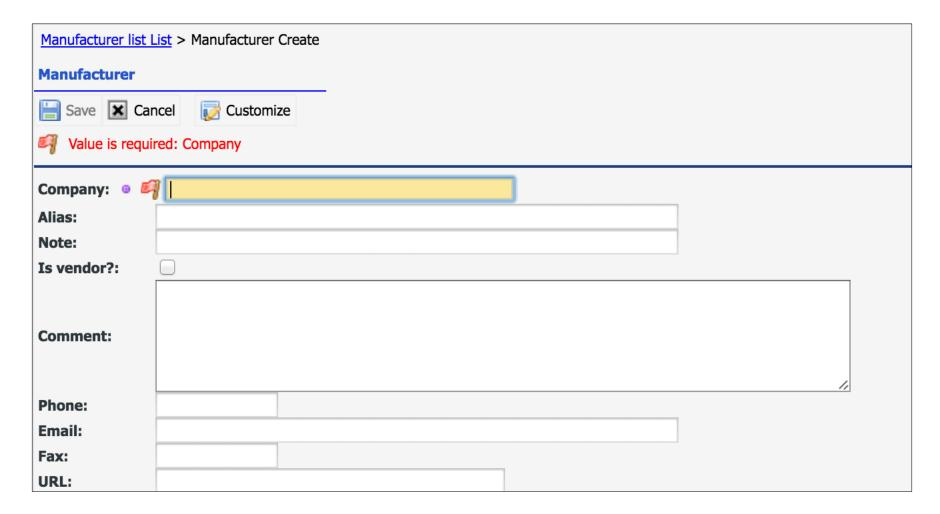
Vendor Company – Details

- Vendor Sites Service Site Flag for Work Orders
- Vendor Employees
- Vendor Docs & Attachments
- Vendor Addresses
- Vendor Site has Docs & Attachments



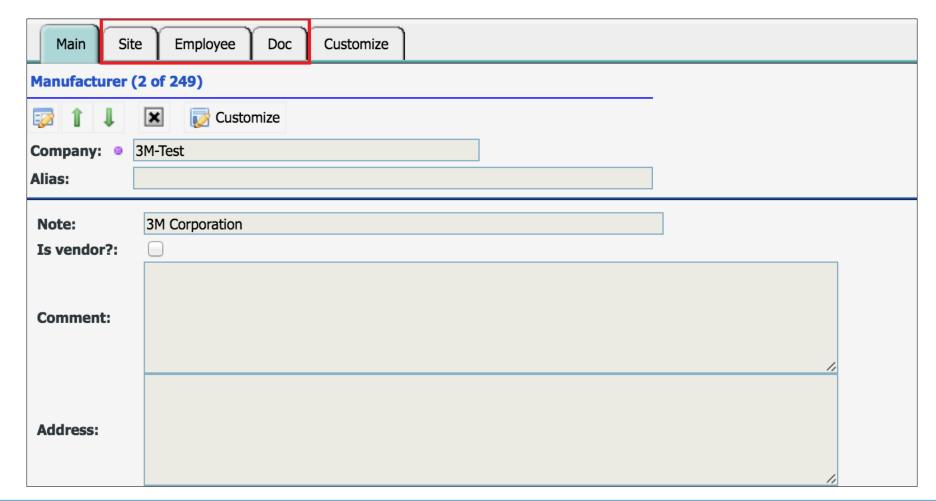
Manufacturer Company – Creation

- Set Manufacturer Name
- Manufacturer Site is created with the Manufacturer's Name



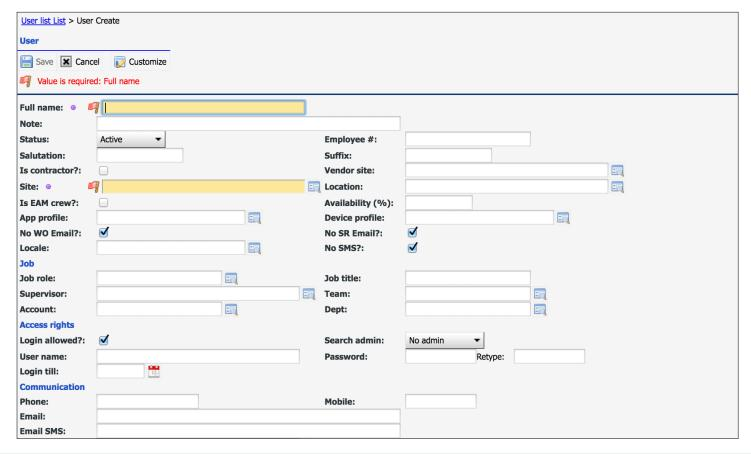
Manufacturer Company – Details

- Sites
- Employees
- Doc & Attachment

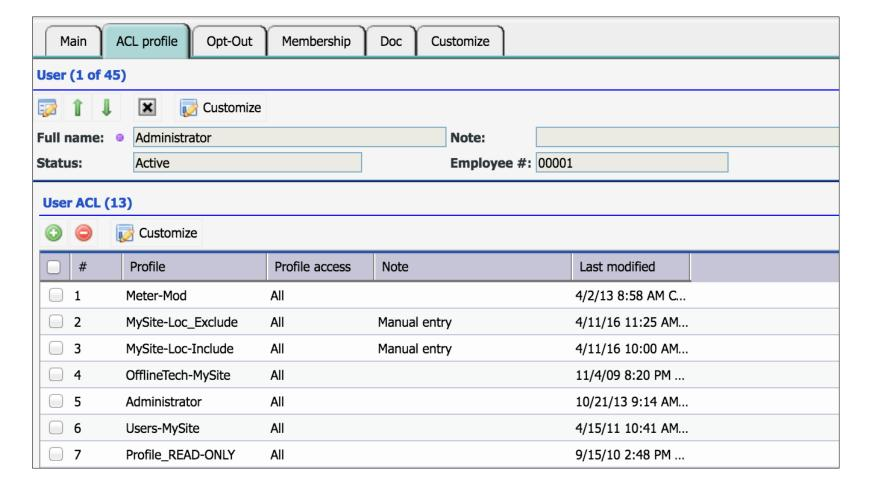


User - Creation

- Set Full Name, Site
- "Is EAM Crew?" for WO Assignment, Job Role Required
- Email and Email SMS for email notifications
- "User name" and "Password" for Login

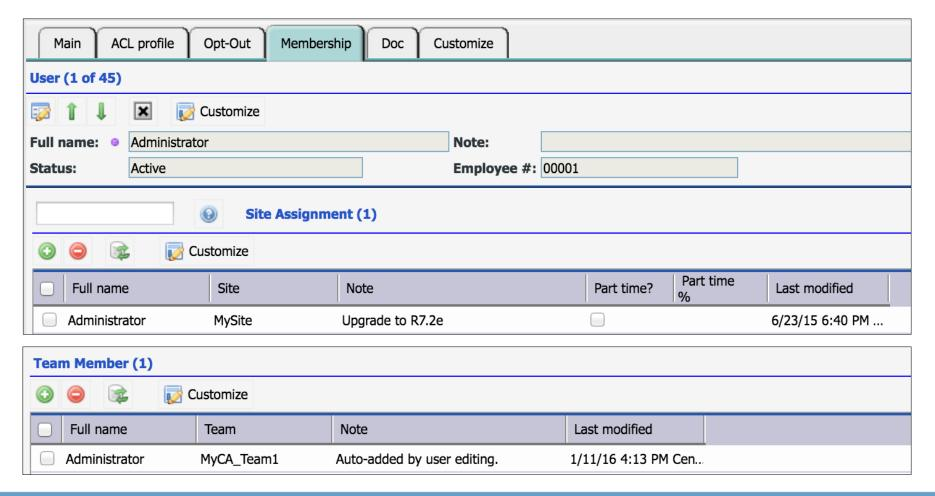


Must have at least one ACL Profile for login



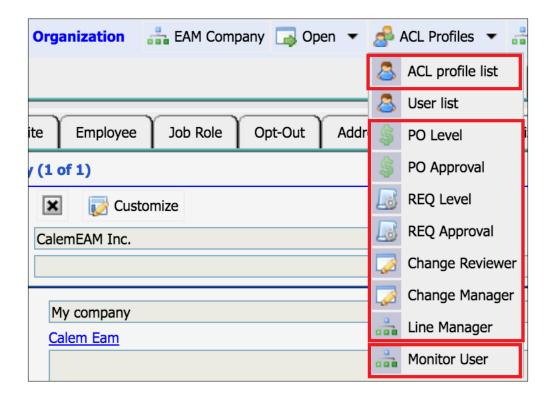
User - Details

- Assigned to Sites, Teams
- Opt-Out emails by WO Category, Status and Priority
- Doc & Attachment



Other Functions

- ACL Profile List Access Control
- User Management
 - Set "Status" not "Active" will block Login
- REQ, Purchase and Change Management Roles
- User Roles for Workflow Email Notifications



User Roles for Workflow - Creation

Select Roles



User Roles for Workflow - Creation

Select Sites



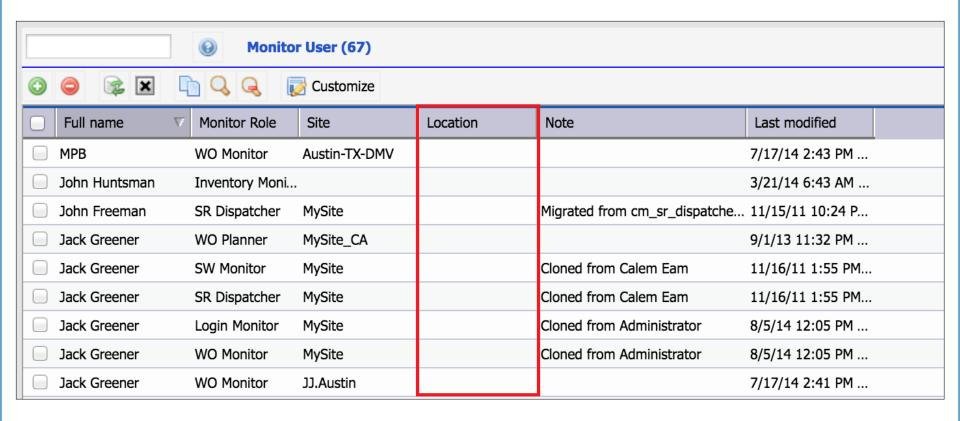
User Roles for Workflow - Creation

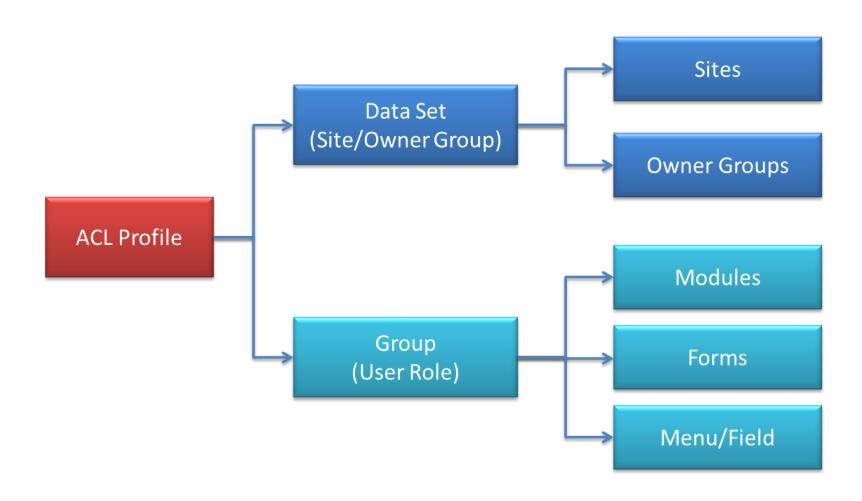
Select Users



User Roles for Workflow

- Users with Roles for Workflow
- No Site: get notifications for all sites
- Set Location: get notifications for that location's work orders





ACL Profile: Site/Owner Groups

- Data Access by Sites
- Data Access by Owner Groups inside Sites

Site Examples	Owner Group Examples
Regions of a state: District 1 District 2 District 3 District 4	Assets by Maintenance Ownerships: IT Facility Production
Offices of an org: TX NY SC FL	

ACL Profile: Group (User Role)

- No Customization: user level customization not allowed
- Data permission: No Insert/No Edit/No Delete

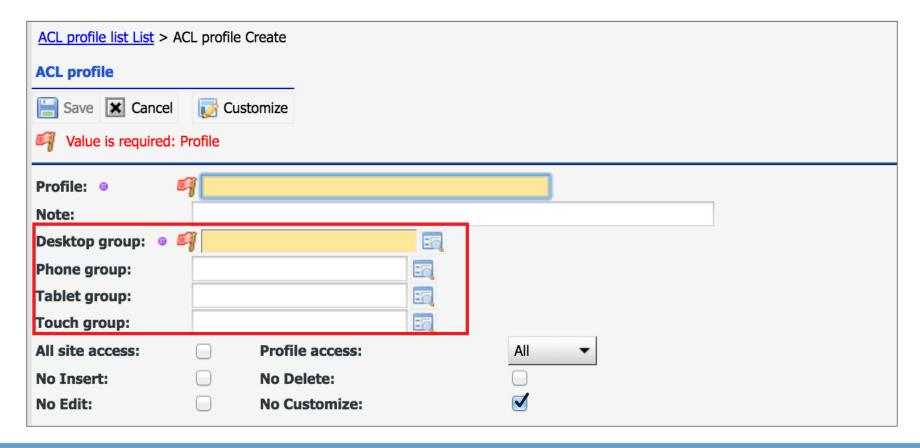
Group (User Role) Samples	Flags
Supervisors with all rights	All Allowed
Technicians who cannot delete data (No access: Admin/Org modules, Readonly: Inventory and Purchase)	No Deletion No Customization
Inventory Staff who cannot delete data (No access: Admin/Org modules, Readonly: Work Order)	No Deletion
Operational Staff who can create requests (Create: Service Request and Work Orders)	No Deletion No Edit
Others who can only view data (No access: Admin/Org modules, Readonly: all modules accessible)	No Insert No Edit No Delete

ACL Profile Samples

ACL Profile	Sites	Owner Group	Group (User Role)
TX-Tech	TX	All	Technician
All-Supervisor	All	All	Supervisor
TX-Tech-IT	TX	IT	Technician
TX/SC-Supervisor-Prod	TX, SC	Production	Supervisor
Admin	All	All	Admin

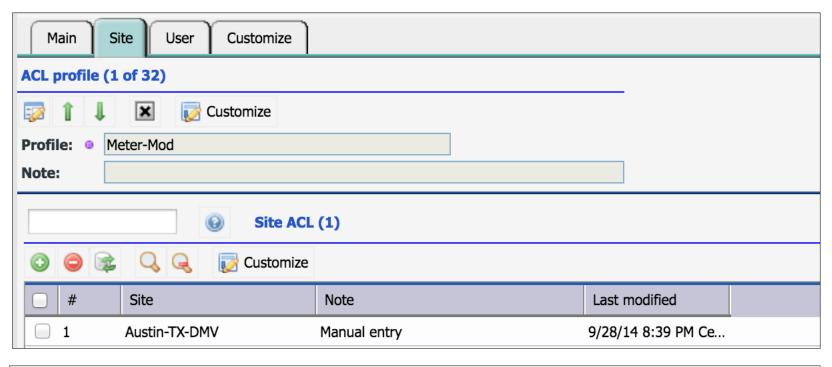
ACL Profile - Creation

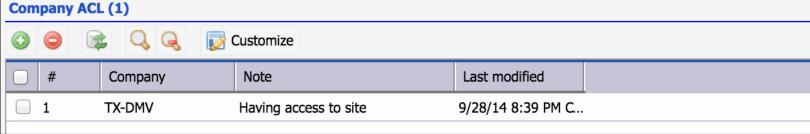
- Set UI Group for Desktop (web), Phone, Tablet, Touch (desktop)
- Set Access Permission (No Insert, etc.)
- Set "All Site Access" to allow all site data access
 - Uncheck this flag to set specific sites



ACL Profile - Site Access

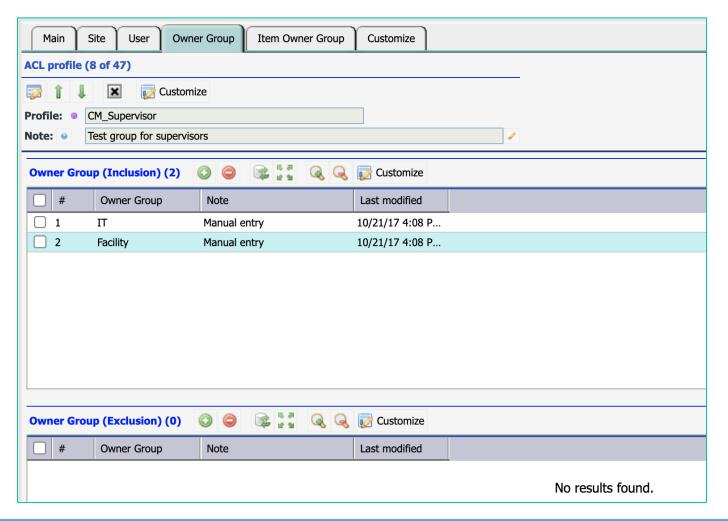
- Add Sites to allow site-specific access
- Company ACL is auto-adjusted





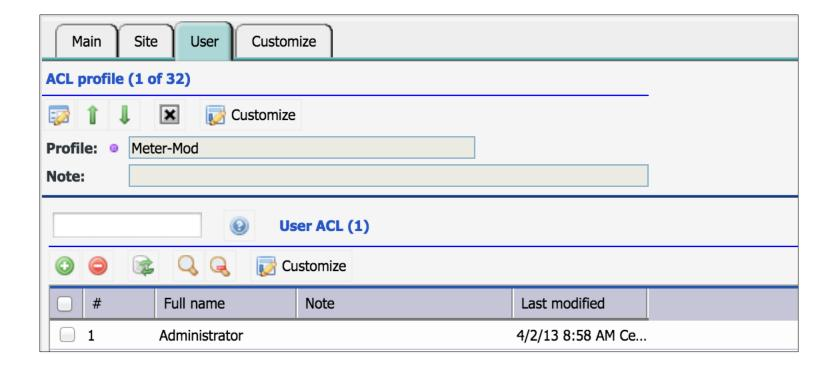
ACL Profile – Owner Group

- Owner Group for access control of assets and locations within sites
- Use either inclusion or exclusion, not both



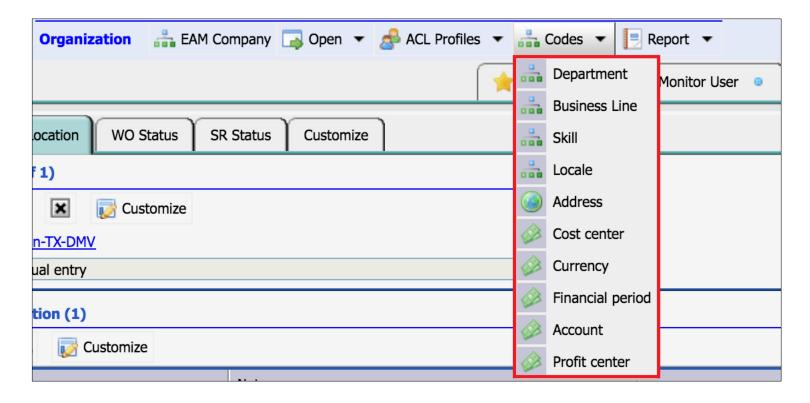
ACL Profile – User Assignment

Assign users to this ACL Profile

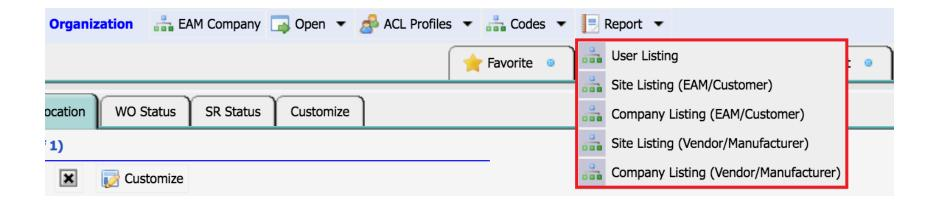


Mulit-Site - Codes

- Manage Codes for Mult-Sites
- Multi-Currency is supported



Mulit-Site – Reports



- Create an EAM Site
- Create a customer and site
- Create a vendor and site
- Create a manufacturer and site
- Set up WO planner and monitor
- Set up WO accepter
- Set up SR monitor and dispatcher
- Assign a service technician to two sites

- Create an ACL Profile for maintenance supervisors
- Create an ACL Profile for maintenance staff
- Create a user for login
 - Username and Password are set
- Assign the maintenance staff profile to the user

Next Module - Screen & Data Customization

CalemEAM

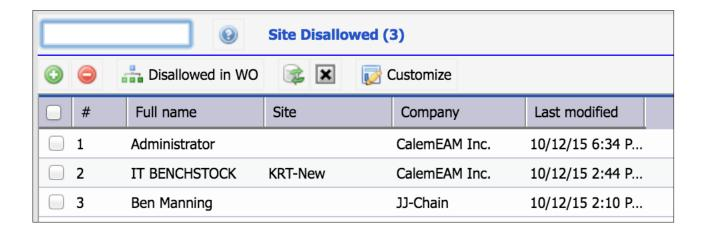
Multi-Site Access Control Screen & Data Customization Workflow ScheduledTasks

Thank You for Attending the CalemEAM Training! Visit Us at www.calemeam.com



Do Not Send List

- Tech Staff should not be sent for on-site service
- By default these users do not show in the WO Assignment List



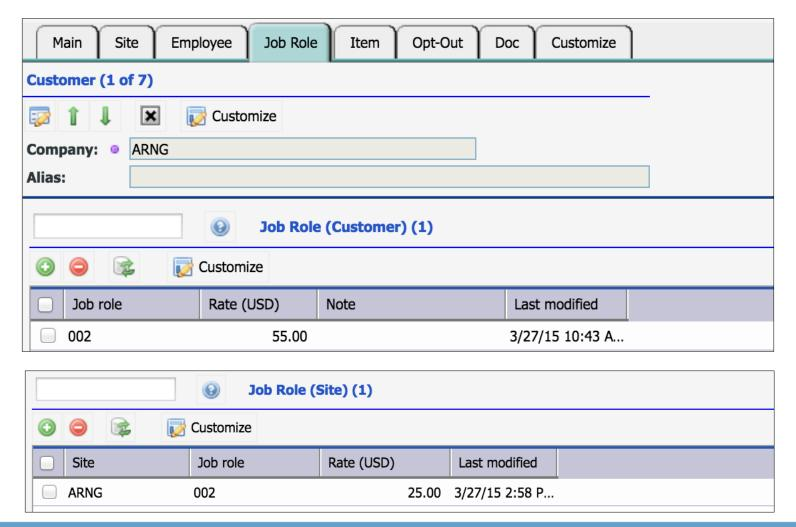
Skills - Site and User Skills

Site Skill (6)					
○ ○ □ ▼ Customize					
Company	Site	Business Line	Vendor	Certificate	Cert Level
✓ CalemEAM Inc.	MySite	video	Agilent	Cert	
☐ TX-DMV		Camera	3M	Cert	1,000
CalemEAM Inc.	TX_MySite	video	Agilent	Cert	
☐ JJ-Chain	JJ.Austin	Camera	3M	Cert	1,000
☐ JJ-Chain		Camera	3M	Cert	1,000
☐ ARNG		Camera	3M	Cert	1,000

Full name	Business Line	Vendor	Certificate	Cert Level	License	Expiration
☐ John Freeman	Camera	3M	Cert	1,000		
Administrator	video	Agilent	Cert			
Calem Eam	Camera	Allied Healthcare P	. Cert		4567890	2/23/13
Administrator	video	Agilent	Cert		456789	2/9/13

Customer - Labor Rates

- Labor Rates for Customer
- Labor Rates for Customer Sites



Customer – Spare Part Rates

- Parts Rates for Customer
- Parts Rates for Customer Sites

